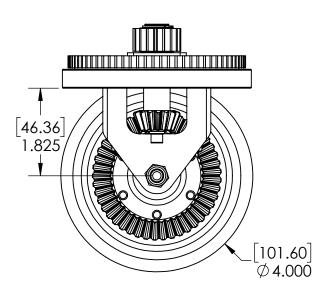
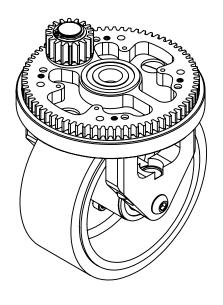
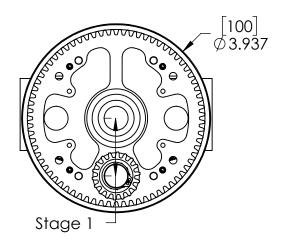
Stage	20 DP	
1	48T	

Note:

- (1) Gear teeth calculated by adding the tooth count for both gears together [Ex: 24 + 24 = 48]
- (2) The bevel stage cannot be changed
- (2) Gears not included in BOM
- (3) This drawing only includes the drive ratios of the module







Description Dwg No Project Release		WCP SS Wheel Mo	odule	
		WCP-0169 Rev1 - WCP SS Wheel Module		
		FIRST Robotics - FRC		Sheet 1 of 1
		12/20/2019	ALL DIMENSIONS ARE IN INCHES [MM].	